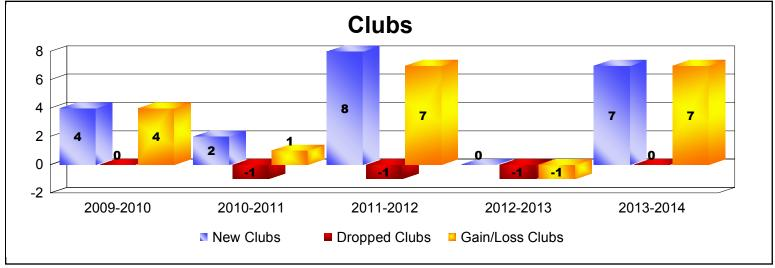
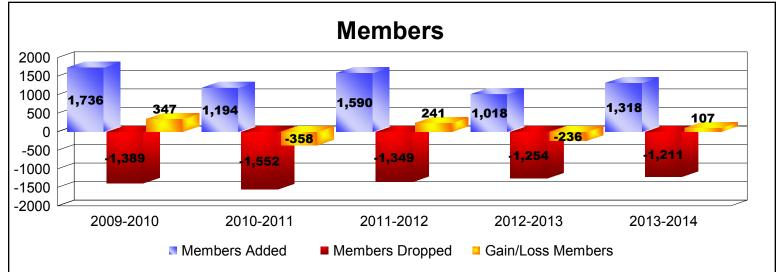
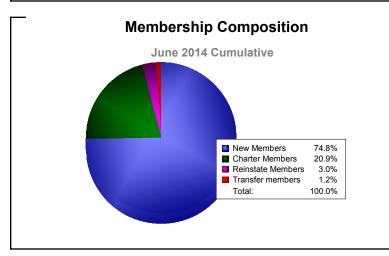
District 355 A

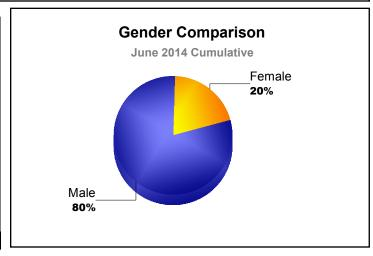
As of June 2014 Cumulative

Year	New Clubs	Dropped Clubs	Gain/ Loss Clubs	New Members	Charter Members	Reinstate Members	Transfer Members	Total Member Added	Total Members Dropped	Gain/ Loss Members
2009-2010	4	0	4	1511	144	47	34	1736	-1389	347
2010-2011	2	-1	1	1058	72	34	30	1194	-1552	-358
2011-2012	8	-1	7	1203	326	28	33	1590	-1349	241
2012-2013	0	-1	-1	964	3	35	16	1018	-1254	-236
2013-2014	7	0	7	986	276	40	16	1318	-1211	107
Average	4	-1	4	1144	164	37	26	1371	-1351	20









MBR0065 Page 1 of 1 9/2/2014 12:30:49PM